

WHO WE ARE //

 Creating Adventurous Places Ltd (CAP.Co) was established in 2014


Borne out of **BeWILDerwood**, an amusement park in Norfolk and **The Treehouse Company**, originally based in Scotland.

We are a dedicated in-house design, build and management team of over 30 people **creating bespoke play experiences**.


We have extensive experience in delivering exciting and **totally unique places** and spaces throughout the UK and beyond











Our experience in outdoor adventure play stretches back over 15 years. The core of our team were pivotal members both at The Treehouse Company, creating some of the most stunning treehouse structures throughout the world and in the design and development of the award winning BeWILDerwood adventure park.

In 2014 Creating Adventurous Places Ltd (CAP.Co) was formed, built out of a love of outdoor adventurous spaces and a desire to focus on more exciting projects with an international reach.

This core team remains the same with our collective now expanded to include artists, designers, landscape architects and carpenters, bringing together a wide range of skills and ideas.

As a team we thrive through working together to design, plan, develop, operate and lead the thinking to create attractions that are profitable into the long term. You'll see from our wide range of projects that we work with some of the world's most trusted operators.

We're happiest when working closely with in-house teams and operators, landscape architects and design consultants to create something that is distinct and totally unique, with a clear sense of place, rooted to the land and topography on which it is built.

We don't offer 'kit-of-part' play spaces but rather organic, natural structures that build upon the best there is to offer locally, with the skills and experience we have gathered internationally.



WHAT WE DO //



Attraction masterplanning



Playspace creation



In-house design & build




Create spaces that encourage families to play together



Provide a gateway to nature-based play that captures the imagination of millions - 5 million visitors per year!







Building Bespoke

CAP.Co has worked with a broad variety of outdoor attractions and a few indoor ones too. We have developed skills throughout the team with amazing results in delivering beautiful play spaces, exceptional learning spaces and profitable attractions.

Building for All


We design, build and maintain adventure play spaces for organisations and individuals around the world. Increasingly, these are as accessible as possible as we firmly believe in equal fun for all, no matter the age or ability. Our experience here shows that the inclusion of genuinely accessible play improves the experience for everyone - not only those with accessibility issues - as it quite literally levels the playing field and removes barriers to play for all.

Some of our favourite and most rewarding projects are the smaller ones. A great project with a brief we have developed in close collaboration with our clients can have a huge effect in creating a well-loved, successful space. From tiny outdoor combined play and learning spaces for local schools near to us, to huge replica castles and themed play areas within magical gardens, our best work always has an element of cocreation.

Building to World Class Standards

All of our work is built in regard to BS EN1176 which became the European Safety Standard for playground equipment and surfacing in 1998. Where possible, the timber used in our projects is sourced either locally or from sustainably managed forests where there is an active strategy of replanting and habitat regeneration. All this ensures our structures are safe, secure and sustainable.





	ENGAGEMENT	CONCEPT DESIGN	DEVELOPED DESIGN	TECHNICAL DESIGN	CONSTRUCTION	HANDOVER	MAINTENANCE
KEY TASKS	INITIAL SITE VISIT & CONSULTATION DESIGN TEAM ON-SITE COLLABORATION	STAKEHOLDER CONSULTATIONS CONCEPT DESIGN WORK	DEVELOPED DESIGN WORK PLANNING APPLICATION DRAWINGS	TECHNICAL DESIGN WORK COORDINATION SUPPLIERS	ROSPA POST INSTALLATION INSPECTION	SAFETY CHECK LISTS ANNUAL MAINTENANCE OFFER	ANNUAL ROSPA SAFETY INSPECTION ANNUAL MAINTENANCE INSPECTION
DELIVERABLES	STAGE ONE DOCUMENT: PROJECT BRIEF SCOPE CONTRACTS DESIGN FEES	STAGE TWO DOCUMENT: PROJECT TIME LINE SKETCHES INITIAL PLANS 3D MASSING MODELS	STAGE THREE DOCUMENT: CGI IMAGERY DEVELOPED PLANS REVIEWED TIME LINE	SCOPE OF WORKS BUILDING CONTRACT	PROJECT CONSTRUCTION ROSPA REPORT SNAGGING	OPERATOR'S MANUAL	ROSPA REPORT MAINTENANCE REPORT REMEDIAL WORK
MEETINGS	INITIAL SITE VISITS	STAGE TWO PRESENTATION	STAGE THREE PRESENTATION	PRE-CONSTRUCTION SITE VISIT	ON SITE PROGRESS MEETINGS	N/A	N/A
BUDGETS	SET BUDGET	COST ESTIMATE	COST REVIEW	FINALISE BUILD COST	N/A	N/A	N/A
CLIENT	AGREEMENT TO PROCEED (DESIGN)	CONCEPT SIGN OFF	DESIGN SIGN OFF	AGREEMENT TO PROCEED (BUILD)	PRACTICAL COMPLETION SIGN OFF	N/A	N/A



OUR EXPERIENCE //

















































Royal Horticultural Society













TUMBLESTONE HOLLOW



STONOR PARK, HENLEY-ON-THAMES



ADVENTURE PLAY



PRIVATE ESTATE



OVERVIEW

- An upgrade and enhancement to an existing pay-to-play attraction to drive new and repeat business
- The development of a site specific narrative led to the publication of a children's book in support of the rebranded and relaunched play area
- CAP.Co supported the client in all aspects from story, illustration, theming, marketing and business case development through to the design and build of the structures
- Strong focus on imagination and creating a destination for all the family
















STONOR



SKELF ISLAND



ADVENTURE PLAY

PRIVATE ESTATE



- Exciting play area set in a hidden woodland on the Castle Howard Estate adjacent to The Great Lake
- Play structures inspired by the native birds and their nests
- Includes a unique layer of story telling and imagination. Bespoke story book produced depicting the world of the Skelves living on Skelf Island













SQUIRREL ISLAND



BRODICK CASTLE, ISLE OF ARRAN



ADVENTURE PLAY



NOT FOR PROFIT ORGANISATION



- An exciting new treetop adventure play area set in the heart of Arran's rugged terrain
- Play split up and themed around local wildlife, Individually designed play structures emulating the natural habits of native animals
- Encouraging children and families to explore and learn together
- Designed around a challenging Scottish landscape, with bridges and walkway crossing streams and a tower giving views to the West coast of Scotland















SQUIRREL ISLAND



BRODICK CASTLE, ISLE OF ARRAN



TODDLER PLAY



NOT FOR PROFIT ORGANISATION



- A toddler play space set within the stunning landscape of the isle of Arran
- Built using local materials and inspired by the surrounding landscape
- Low level walkways and covered play decks with play equipment suited to Under 5's
- Part of an exciting wider adventure play development
















THE LOST CASTLE



LOWTHER CASTLE, CUMBRIA



ADVENTURE PLAY



PRIVATE ESTATE



- Bespoke designed adventure play area unique to Lowther Castle, sensitively set within woodland on the estate
- Features a huge timber playground with separate F&B buildings and an events treehouse
- Caters for a range of ages and has access for all on to a large central deck from which all the play is accessed
- Designed to offer maximum play value for circa 100k visitors per annum















THE FARAWAY



LOWTHER CASTLE, CUMBRIA



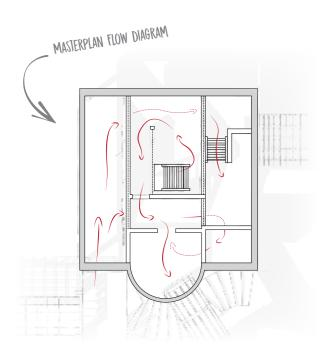
ADVENTURE PLAY



HOSPITALITY SECTOR



- A bespoke treehouse structure, designed and built to be used as a unique private events and birthday party space high up in the trees
- Finished with individually crafted detail, inside and out
- Built to compliment the adjoining play structure


















GLEN'S ADVENTURE PARK



CRIEFF HYDRO, PERTHSHIRE



ADVENTURE PLAY




PRIVATE ESTATE



OVERVIEW

- Bespoke adventure play area designed as part of the wider Action Glen adventure resort
- Inspired by the architecture of Crieff Hydro allowing children to explore the secret walkways and tunnels within the structure
- Crammed full of play value from climbing walls to monkey bars, secret tunnels to fireman's poles and two bespoke slides from different levels





A PROJECT FOR

CRIEFF HYDRO















WEEHAILES



NEWHAILES HOUSE, EDINBURGH



ADVENTURE PLAY



PRIVATE ESTATE



- An exciting and imaginative play space for Newhailes, inspired the history of the house and gardens
- Designed to be a stand alone paid for attraction for children and their families
- Made up of a number of bespoke buildings and play houses, centred around a central library
- Strong focus on landscaping and integration with the setting, creating a beautiful play space within the walled garden











BOUNDLESS PLAYGROUND



ACCESSIBLE PLAY

NON-PROFIT ORGANISATION

OVERVIEW

 A truly unique play space for WindReach in Bermuda - a community facility offering therapeutic and educational experiences for people with varying physical and intellectual abilities

 Play space designed and built with accessibility and inclusiveness for all, as it's core principle

 Over 90% wheelchair accessible as well as catering for a wide range of abilities and needs of visitors to the facility

Designed to cope with Bermuda's environment and variable weather









WindReach
celebrating all abilities



FORT DOUGLAS



DALKEITH, MIDLOTHIAN



ADVENTURE PLAY



PRIVATE ESTATE



- The redesign and masterplan for a paid for adventure play attraction at Dalkeith Country Park
- A range of different areas for all ages and abilities, ranging from treetop woodland walks and treehouses to toddler play areas and triple racing zips!
- Standalone attraction designed specifically for families





















MINI MAZE



DALKEITH COUNTRY PARK, EDINBURGH



TODDLER PLAY



PRIVATE ESTATE



OVERVIEW

- The final piece of the outdoor play masterplan at Dalkeith Country Park
- Designed to seamlessly fit with the Sky Maze Adventure Play area for older children, which is also on site
- The Toddler Tower is a central focal point located within a berg kart track with two dens, slides, zips, swings and a sandpit to complete the offering









A PROJECT FOR



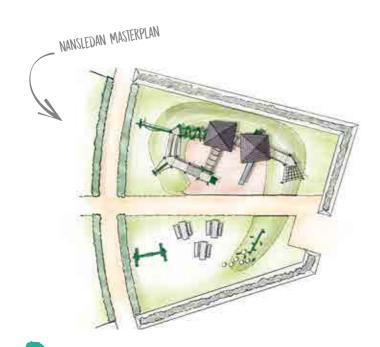


NANSLEDAN



OVERVIEW

- High quality public play offer as part of new housing project
- Inspired by Cornish dialect and landscape. This playground encourages imagination, interaction, discovery and decision making
- Play is designed for a range of age groups with decks, tunnels, slides, swings and mounding



A PROJECT FOR















ADVENTURE COVE



CULZEAN CASTLE, CARRICK



ADVENTURE PLAY



NOT FOR PROFIT ORGANISATION




- A multi phased adventure play development working closely with the National Trust for Scotland, taking direct inspiration from the history and heritage of Culzean Castle and its wider estate
- Designed to be a stand alone paid for attraction for children and their families
- Two distinct play areas aimed at different age groups yet accessed from one pay point
- Strong focus on education, encouraging play with imagination and interaction




















THE SKY MAZE









- An exhilarating treetop multi level maze of walkways, bridges and tunnels
- Constructed using large natural chestnut poles, constructed to sit harmoniously within the woodland setting
- Caters for a range of ages with a number of different routes, obstacles and challenges to keep visitors playing for hours















FRITZ THE PIKE'S PLAYGROUND



FRITTON LAKE, NORFOLK



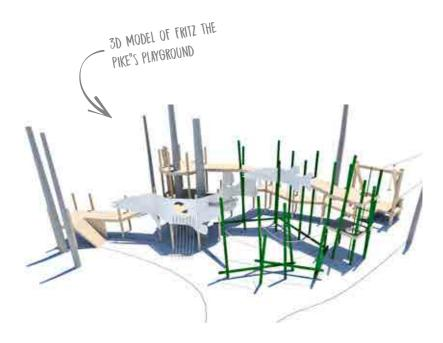
ADVENTURE PLAY



HOSPITALITY SECTOR



- An multilevel woodland play area inspired by Fritz' the giant pike!
- Includes a range of walkways and bridges at different heights, fireman's poles from deck to deck, a zipwire towards the lake, giant tube slide from the top level and pond weed ground play trail

















TEENY BARN & WILDWOOD



SOHO FARMHOUSE, OXFORDSHIRE



ADVENTURE PLAY

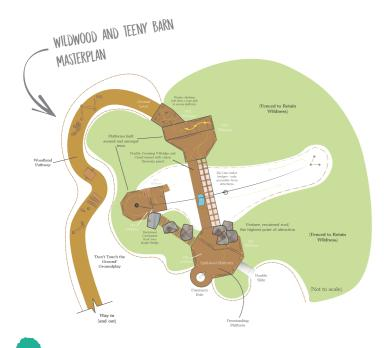


HOSPITALITY SECTOR



OVERVIEW

- Two areas of exciting adventure play for separate age groups
- Adventurous woodland play with raised walkways, ground play trails and a giant zip
- Undercover toddler play with toddler towers and sand pit
- Constructed using reclaimed wood in keeping with the architecture of the site



A PROJECT FOR





SOHO FARMHOUSE

OXFORDSHIRE











CRAGGLE TOP TREE HOUSE



HARLOW CARR, YORKSHIRE



ADVENTURE PLAY



NON-PROFIT ORGANISATION



OVERVIEW

- A brand new treehouse and play trail, hidden within the gardens at RHS Harlow Carr
- Designed and built to sit within the woodland setting, constructed with natural timbers used in a number of different ways to give a softened and tactile finish
- Centred around a bespoke treehouse structure, accessed via jungle bridges, climbing walls, clamber nets and a spiral staircase



















We are CAP.Co
© Creating Adventurous Places Ltd

CHOBHAM ADVENTURE FARM



WOKING, SURREY



ADVENTURE PLAY

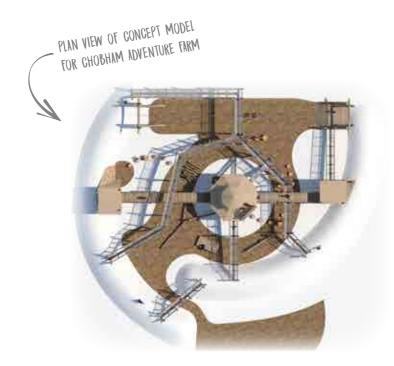


FARM & WILDLIFE PARKS



OVERVIEW

- Based around a central tower with walkways and bridges shooting out at different directions and heights
- Landscaped bunds help to define the space and encourage a different play experience with walkways up and over them at different points
- Standalone attraction designed specifically for families





CH®BHAM ADVENTURE FARM











ADVENTURE PLAY & OUTDOOR CLASSROOM



PORINGLAND SCHOOL, NORWICH




ADVENTURE PLAY



SCHOOLS & EDUCATION



- Aims to unify the schools current offering of outdoor play encouraging children to experience new ways of playing and learning
- Encourages imagination, interaction, discovery and decision making
- Children become part of the development of the play:
 - Painting and decorating of new outdoor spaces and
 - Tin can telephones between tree decks
 - Ropes and Pulleys
 - Blackboards and painting walls









PORINGLAND **SCHOOL & NURSERY**





LITTLE BEAULIEU





MUSEUM SECTOR

OVERVIEW

- A multi-level play structure with surrounding ground play that references many of the architectural gems in the surrounding area
- In addition to the play, the design included a toilet block, F&B unit and giant pergola - under which parents can sit, relax and enjoy a coffee whilst their kids explore
- Includes many quirky unique-to-Beaulieu items such as the peaky portraits, an elaborate ground play loop with bespoke wooden cars, and a giant twisting tube slide from the peak of the clock tower!
- One of the ten Treasure Houses of England









A PROJECT FOR

Beäulieu



MADELEY WOOD CO. OUTDOOR ADVENTURE









- A brand new adventure play park set in the working Victorian town of Blists Hill in Ironbridge
- This project included a 3-storey mine building set into a giant sandpit with multi-level sand-play, multi-level walkways, clamber walls and zip lines
- A key feature is the giant coal chute tube slide that descends down into the gorge leading you to the saw mill, another 3-storey play structure with bungee maze, a musical organ and multiple ladders
- Situated within a UNESCO World Heritage Site













RAILWAY PLAY



AUDLEY END WOODS, NORWICH

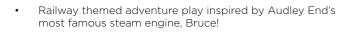


ADVENTURE PLAY



PRIVATE ESTATE





- Play elements include a 3 carriage train with slide, arched bridge, train station, operators tower with climbing wall and fireman's pole,, swingset and ground-play
- All play items are arranged in an infinity loop for endless fun!







A PROJECT FOR





ECCLES SCHOOL



QUIDENHAM, NORFOLK



ADVENTURE PLAY

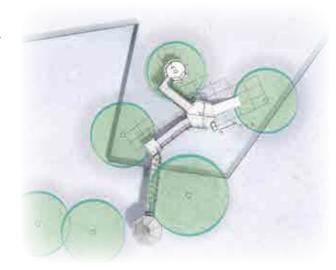


SCHOOLS & EDUCATION



- Design aimed to provide creative and challenging play for all abilities.
 A place where children can unleash their imagination and collaborate in new ways
- Varied level decks take the children up into the trees and into nature
- The design is packed with features from high-level walkways, slides, a fireman's pole, lookout nest and talking tubes, also providing reflective spaces for a quiet moment during the busy school day





















TREEHOUSE ACCOMODATION AT WHITLINGHAM BROAD









OVERVIEW

- Two bespoke treehouses called the Woodland Dens were built tucked into the woodland in Whitlingham broad campsite. They are designed to sleep 4-5 and have every luxury you could ask for between king-size double beds, cooking facilities, wardrobes, bathrooms and lounging hammocks
- The Dens are built into a steep slope meaning that whist you enter at ground level as you walk through the den, through the double hight lounge area with fully glazed truss and out onto the covered deck you are stood up within the beautiful tree canopy of the surrounding woodland









A PROJECT FOR







THE NEST









- Tree top adventure maze centred around a large treehouse perched among the trees
- Play elements include V-walkways, jungle bridges, crawl tunnels, rope bridges and a multi-faceted climbing wall
- Wheelchair access into the central treehouse via a series of ramped walkways that climb into the trees canopy











SANDRINGHAM WATER TOWER, TODDLER PLAY & RUINED CHURCH OF ST MARYS



SANDRINGHAM ESTATE, NORFOLK



ADVENTURE & TODDLER PLAY





OVERVIEW

- Phase 1 & 2 of a wider adventure play scheme included an 8m tall play tower, directly inspired by the nearby Appleton water tower, as well as a treetop walkway with jungle bridge
- It also included a ruined church play structure inspired by the nearby ruin of St Mary, complete with giant climbing wall, jungle nets, a firemans pole and sandbox with chutes and buckets
- The toddler play area comprises of small ornate buildings containing musical instruments and wonky mirrors interlinked by walkways and ramps













A PROJECT FOR



SANDRINGHAM

THE PLOTTER'S FOREST



RABY CASTLE, DURHAM



ADVENTURE & TODDLER PLAY



PRIVATE ESTATE



OVERVIEW

- The Plotter's Forest is an adventure play ground set in the heart of Raby Castle's Christmas tree plantation.
 This magical setting is home to two main play structures inter-linked by tree-top walkways, log scrambles, climbing walls and a fireman's pole
- Neville's Gateway Fort forms the main entrance into the playground and holds peaky portraits, xylophone, a net floor, ladders and a sky high tunnel
- The Plotter's Tower holds a towering net chimney that spans it's three levels. From the top level you can take it's giant tube slide that curls round the tower back down to the ground
- A small toddler play area is located at the top of the park next to the F&B unit comprising of two small forts, connecting walkway and slide









A PROJECT FOR

RABY CASTLE



DUMFRIES HOUSE



DUMFRIES HOUSE, AYRSHIRE



ADVENTURE PLAY



PRIVATE ESTATE



- This aerial adventure play sees three huge decks wrap around the magnificent red woods of Dumfries House interlinked by rope and jungle bridges and a net tunnel to form a magical adventure play ground
- Further walkways lead to a slide deck with bespoke pairs game and twin racing slides incorporated into the huge slope the playground sits on
- An additional multi-level tower completes this woodland wonderland with ground play, a climbing wall, net walls and a huge twisting tube slide accessed by the giant spiral staircase





















KNIGHTS STRONGHOLD



LEEDS CASTLE, KENT



ADVENTURE PLAY



PRIVATE ESTATE



- Knights Stronghold is a towering 3 level fort housing clamber nets, spiral staircases, secret rooms and tunnels. The fort isl eclosed by the accessible fort wall walkways and backed to it's rear by The Greate Gloriette inspired by the great fire of 1665 at Leeds Castle which contains the racing zip lines
- This giantic playground is only accessed/exited by the fort's drawbridge giving parents piece of mind as they let their children run wild and explore













WALBY FARM PARK




ADVENTURE & TODDLER PLAY

FARM & WILDLIFE PARKS




- Set inside a large agricultural barn and silo this adventure play includes a Roman fort and Pictish roundhouse, inspired by the neighbouring history of Hadrian's Wall
- Packed with play features Walby Farm includes foam ball cannons, giant slides, firemans pole, clamber nets, wobbly bridges, crawl tunnels and climbing walls
- A large portion of this play space is wheelchair accessible with the ramp wrapping round the silo walls leading into the Mile Castle within the main play barn





















EUREKA! SCIENCE & DISCOVERY



WALLASEY, MERSEYSIDE



ADVENTURE & TODDLER PLAY



MUSEUM SECTOR



OVERVIEW

- Eureaka! is focused around STEAM (science, technology, engineering, arts and maths) and is designed to bring these subjects to life through fun, exploration, experimentation and curiosity
- The Climbing Tree is a hero exhibit that sits within the entrance void spanning 2 floors
- The tree offers multiple levels of explorative play as you clamber up it's branches
- The Field Mouse Nest is a play offering for the under 5's, children can clamber up the steps into the nest and discover the fieldmouse curled on the floor before heading down the toddler slide

3D RENDER OF . THE CLIMBING TREE

















COOMBE ABBEY PARK



COVENTRY, WARWICKSHIRE



ADVENTURE PLAY



COUNTRY PARK

OVERVIEW

- The first phase of a two phase play ground saw 'The West Lodge' and toddler play realised in Coombe Abbey Park
- Inspired by architecture in the wider park the lodge houses multiple play elements such as a climbing wall, net tunnel, slide, ladder and talking tubes
- The toddler play offers the under 5's a multitude of discovery experiences with crawl tunnels, log steps, elevated walkways and a toddler zip line

A PROJECT FOR















PESKADOR LESKA (FISHERMANS SWING)



NEWQUAY, CORNWALL




ADVENTURE PLAY



PRIVATE ESTATE



- The expansion of the Nasledan residential developement saw phase two of the Nasledan play offering which sits on the edge of the development looking out over the neighbouring fields
- Peskador Leska translated as The Fishermans Swing was inspired by local cornish culture and included a large fishing boat with clamber net and slide, wobble board fishes, multi-user swings, stormy sea stick mazes and rolling grass mounds















BELVOIR CASTLE



GRANTHAM, LEICESTERSHIRE



ADVENTURE PLAY



PRIVATE ESTATE



- The HMS Resolution Adventure was inspired by the 18th century ship captained by Robert Manners and offers a glimpse in to the historical tales to come from Belvoir Castle
- This play structure acts as the entrance to the playground that will be built in two phases and houses a whole host of play elements such as crawl spaces, climbing walls, port holes and a thrilling zip line that launches you off the rear of the ship to fly through the surrounding woodland
- The ship leads through into the main play space which houses the mini toddler fort and The Castle Maze complete with giant tube slide, climbing walls, mini chute and spiral staircase















FAIRYTALE FARM



CHIPPING NORTON, OXFORDSHIRE



ADVENTURE PLAY




FARM PARK & WILDLIFE PARKS



- Every element of Fairytale Farm is designed with accessibility and inclusion in mind and it is no different for the magical play park we designed as part of their play offering.
- Set into a steep embankment the playpark covers two levels with accessible walkways, sensory elements, magical mushrooms towers and an embankment slide!



















ADVENTURE PLAY - SAVILL GARDEN



WINDSOR GREAT PARK, BERKSHIRE



ADVENTURE PLAY



PRIVATE ESTATE



- Inspired by the native flora and fauna of the wider Windsor Great Park making the play experience truly unique and 'of-its-place
- Area One: a play garden designed for pre-school children featuring multi-levelled play cottages and giant recreations of woodland flora set within an undulating landscape.
- Area Two: a multi- levelled maze of walkways, decks, tunnels and slides aimed at older kids and families, set within the stunning woodland with a two-storey feature treehouse acting as the centrepiece.
- Adventure Play has been constructed using sustainable timber from the Crown Estate



















HIDE AND SECRETS



BURGHLEY HOUSE, PETERBOROUGH



ADVENTURE PLAY



PRIVATE ESTATE



- The park is based around the concept of spy's with Burghley House being built by William Cecil, the country's first Chief Spymaster
- The design for the structures draws on the distinctive architecture of Burghley House, the Hidden Towers play structure is packed with multi-level play, climbing walls, wobbly walkways, lookout nests and more
- A large portion of the park is designed with accessibility in mind. Wide pathways, a sensory wall, accessible platforms in the lower levels of the towers and accessible lookout points across the gorge mean everyone can come and play together















A PROJECT FOR

BURGHLEY

ADVENTURE PLAY - BLENHEIM PALACE



WOODSTOCK, OXFORDSHIRE



ADVENTURE PLAY




PRIVATE ESTATE



- A lost garden where mini explorers of all ages create their own exciting stories as they clamber, climb, paddle, slide, splash and zip through the exciting zones
- 1.38 acres of play is centred around re-shaping the landforms within the Walled Garden referencing the beautiful lakes within Blenheim's wider landscape.
- This ambitious play area has been designed to develop intrigue, suspense, discovery and adventure in its young visitors













GEORGIAN TOWNHOUSE



NORWICH, NORFOLK



ADVENTURE PLAY

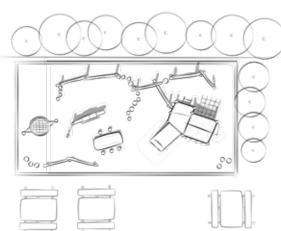


HOSPITALITY SECTOR



- The Georgian Townhouse is a hidden oasis in the heart of the city of Norwich. A bar, restaurant and hotel, the design looked to celebrate local history whilst proving visitors with a fun place to visit again and again
- A themed play tower with slide, scramble net, climbing wall and fire pole. A market stall/shop front with a bespoke interactive pairs game to encourage social play
- Additional play elements such as a secret tunnel table with log seats, and a balance trail linking all elements. This creates options and cyclical play routes to ensure the play area acts as a draw for families to return for repeat visits

MASTERPLAN SKETCH OF GEORGIAN TOWNHOUSE





A PROJECT FOR

the georgian TOWNHOUSE







NATIONAL MARITIME MUSEUM



GREENWICH, LONDON



ADVENTURE & TODDLER PLAY



MUSEUM SECTOR



OVERVIEW

- Our most inclusive adventure play build to date, with 85% of the finished play accessible to wheelchair users and even more to those with additional needs. The design tailored to offer an exciting and engaging accessible experience.
- Giant sculptural forms such as the giant Kraken, Cutty Shark and Shanty Ship house a multitude of play value for all ages and abilities.














A PROJECT FOR



COMING SOON //









www.wearecapco.com

hello@wearecapco.com +44 (0)800 009 6907









Designs are the property of Creating Adventurous Places Ltd and must not be reproduced or distributed in any form without express permission.

© All Rights Reserved.